California Healthy Kids Survey (CHKS)

Along with the California School Staff Survey (CSSS)

Is the largest most comprehensive effort in the nation to regularly assess students, staff and parents at the local level and form the

California School Climate, Health and Learning Surveys System

Since 1997 the California Department of Education has funded the CHKS to provide data to assist schools in:

- 1. Fostering safe and supportive school climates, socialemotional competencies and learning engagement
- 2. Preventing youth health risk behaviors and barriers to academic achievement
- Promoting positive youth development, resilience and well-being

What Does the Survey Assess?

Student perceptions and experiences related to:

- School climate and engagement
- Learning supports
- Health-related, non-academic learning barriers, such as:
 - Substance use
 - Bullying and violence
 - Poor physical and mental health

They provide a wealth of information to guide school improvement and Local Control and Accountability Plan (LCAP) efforts, particularly in regard to the state priorities of enhancing school climate, pupil engagement, and parent involvement.

Validity Factors

Data on self-report questionnaires are considered valid, providing confidentiality and anonymity has been maintained.

To maintain validity, student responses were removed if they were shown not to have taken the survey seriously, were careless or untruthful meeting at least two of the following criteria:

- Inconsistency in their responses
- Exaggerated drug use (showing a pattern that was improbably high)
- Marking that they used a fake drug that was inserted in the list of real drugs
- Marking that they did not respond honestly to all or most questions in the reliability question at the end of the survey.

Validity

Survey results met response rate criteria for validity, and are considered reflective of our population.

In order to be considered valid, student response rates needed to be at least 60%.

Grade 7	94% (150 students)	
Grade 9	87% (148 students)	
Grade 11	85% (127 students)	
Community HS	70% (14 students)	

School Connectedness

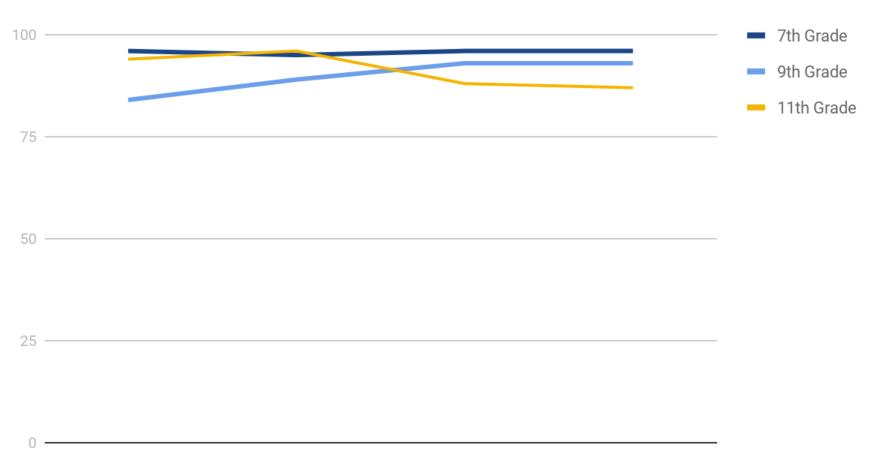
How strongly do you agree or disagree with the following statements:

- I feel close to people at this school.
- I am happy to be at this school.
- I feel like I am part of this school.
- The teachers at this school treat students fairly.
- I feel safe in my school.



14/15

15/16



16/17

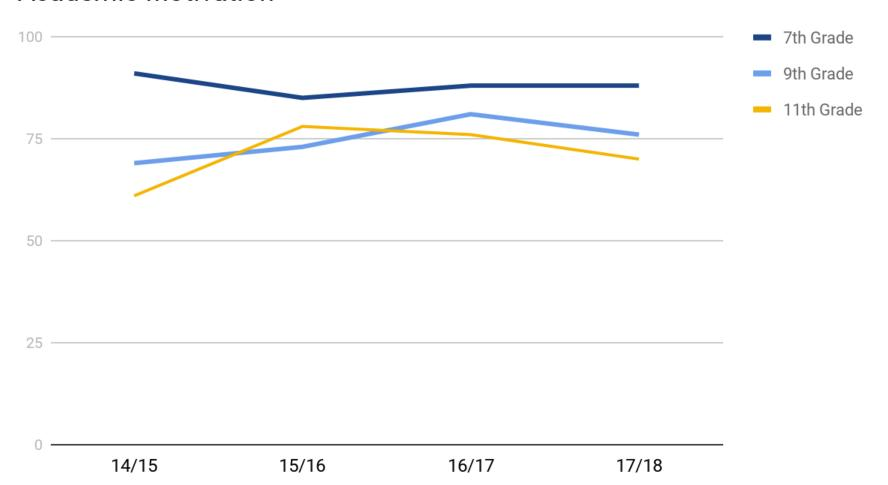
17/18

Academic Motivation

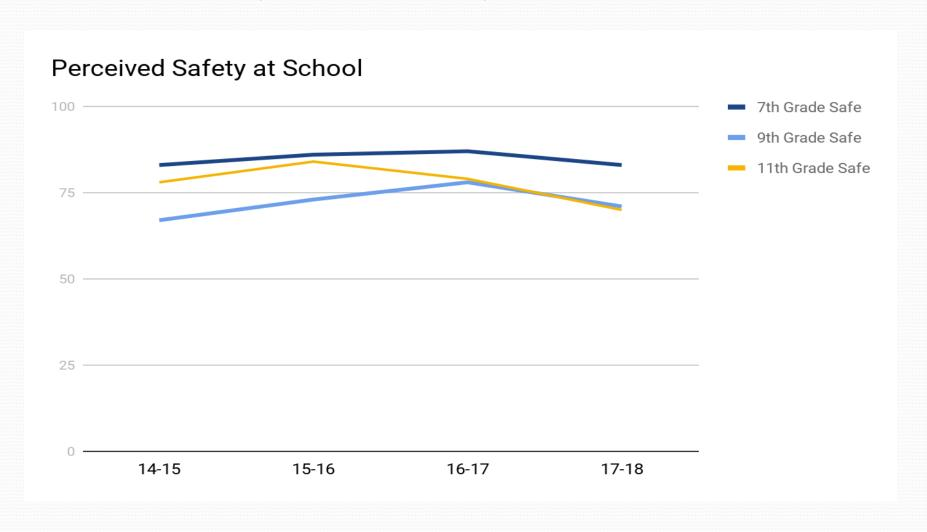
How strongly do you agree or disagree with the following statements:

- I try hard to make sure that I am good at my schoolwork.
- I try hard in school because I am interested in my work.
- I work hard to try to understand new things at school.
- I am always trying to do better in my schoolwork.

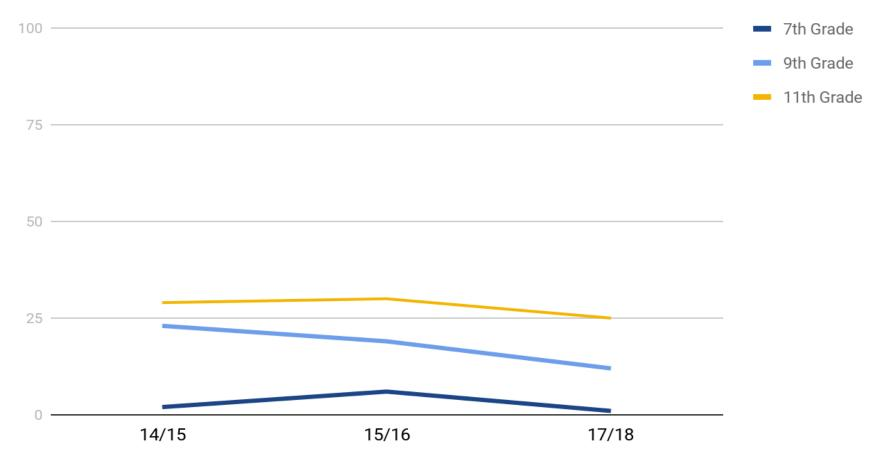
Academic Motivation



How safe do you feel when you are at school?

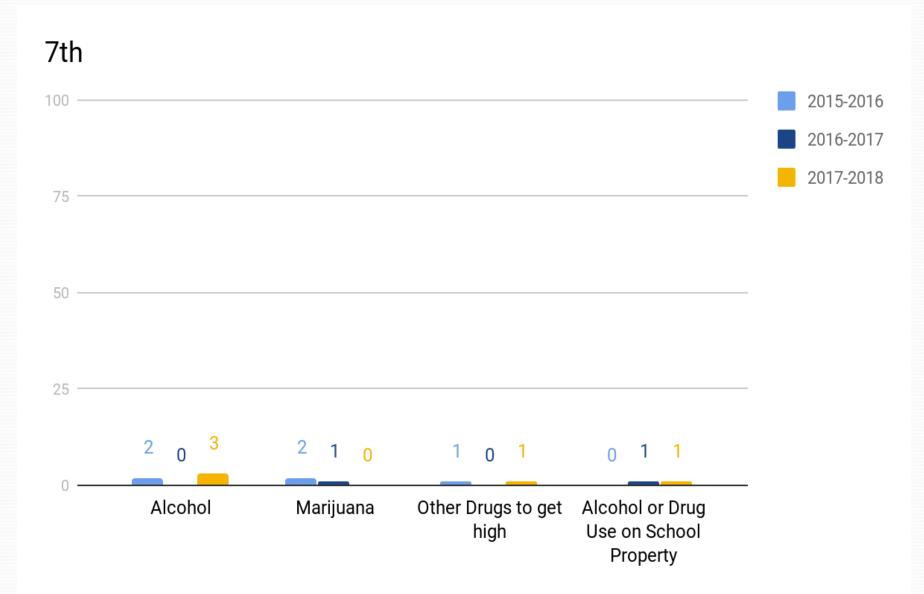


Have you ever used electronic cigarettes or a vaping device?

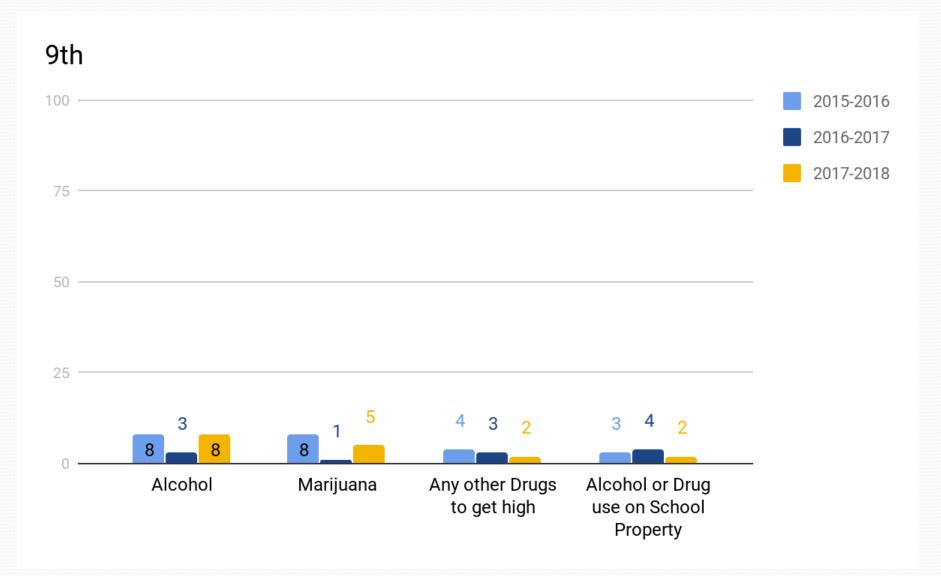


* Wasn't asked on 2016-2017 survey

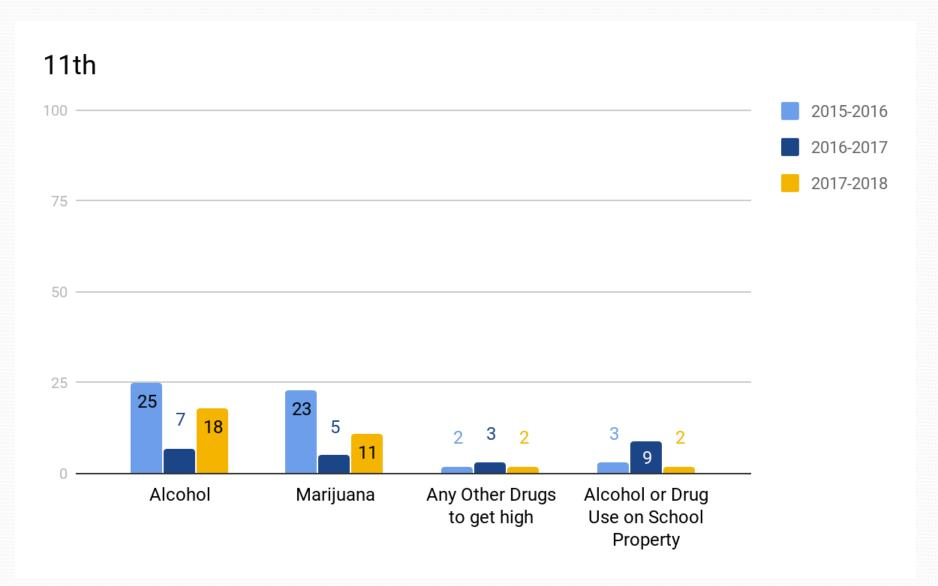
Alcohol and Other Drug Use in the Past 30 Days



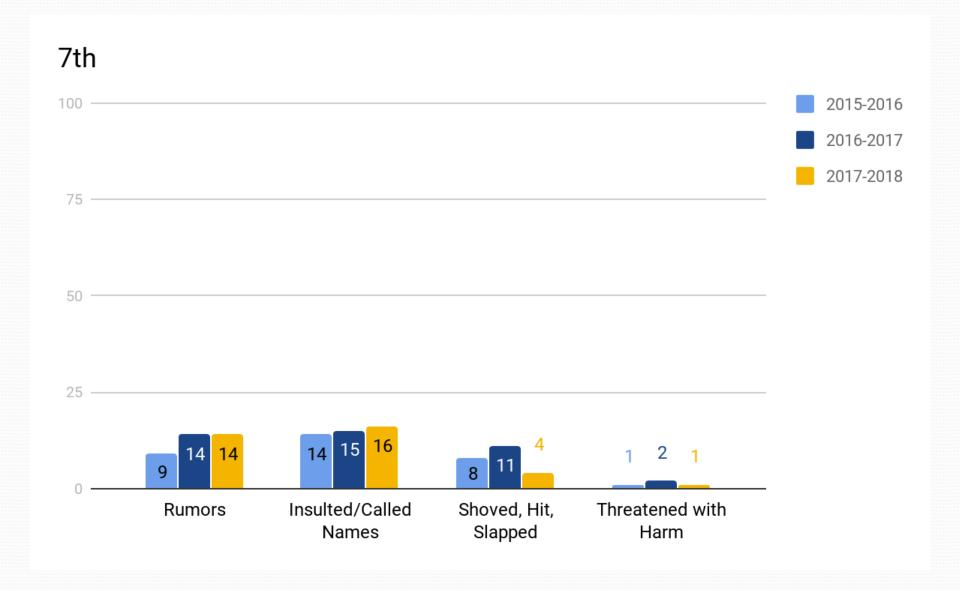
Alcohol and Other Drug Use in the Past 30 Days



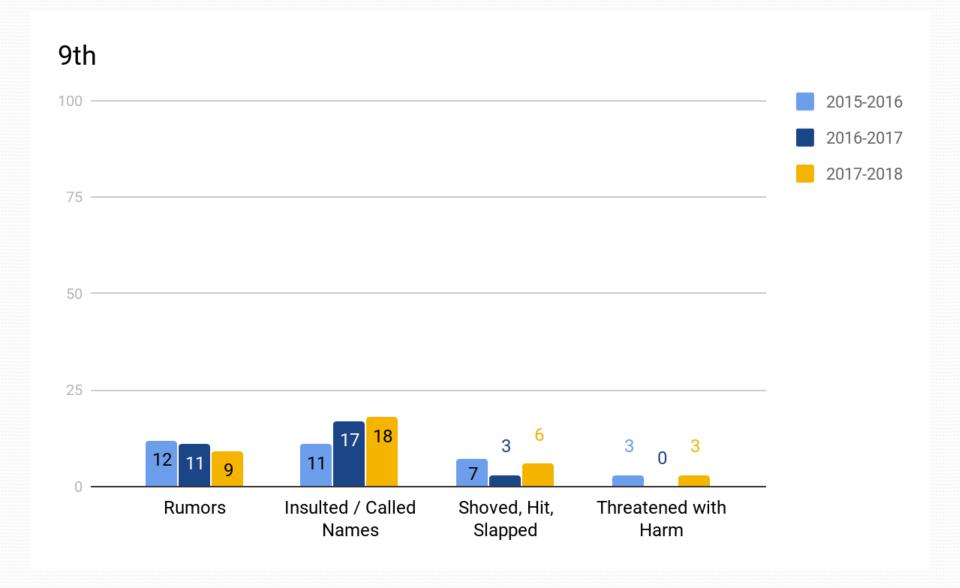
Alcohol and Other Drug Use in the Past 30 Days



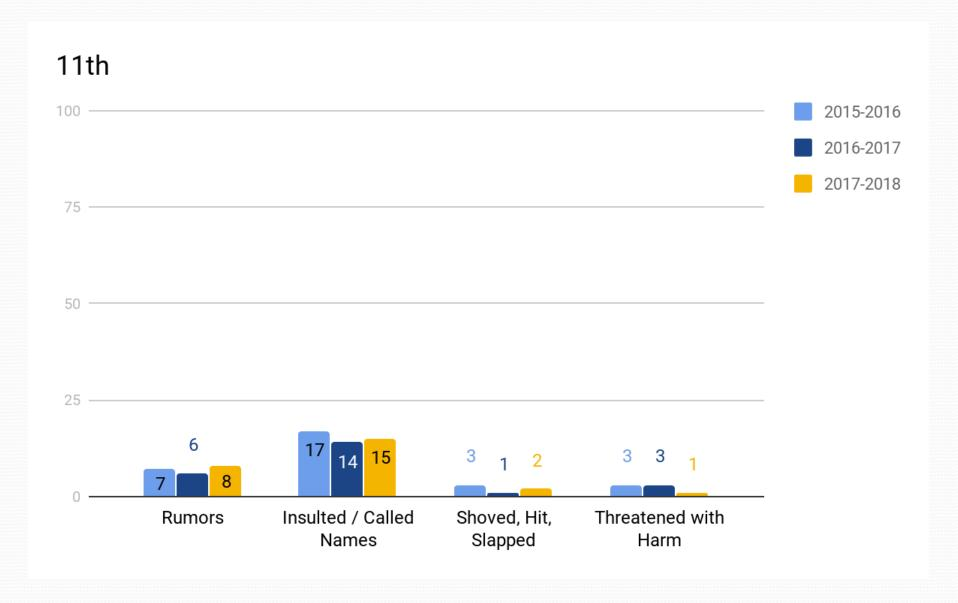
Harassment Areas of Concern



Harassment Areas of Concern



Harassment Areas of Concern



During the past 12 months, how many times did other students spread mean rumors or lies about you on the internet?

2015-2016 / 2017-2018

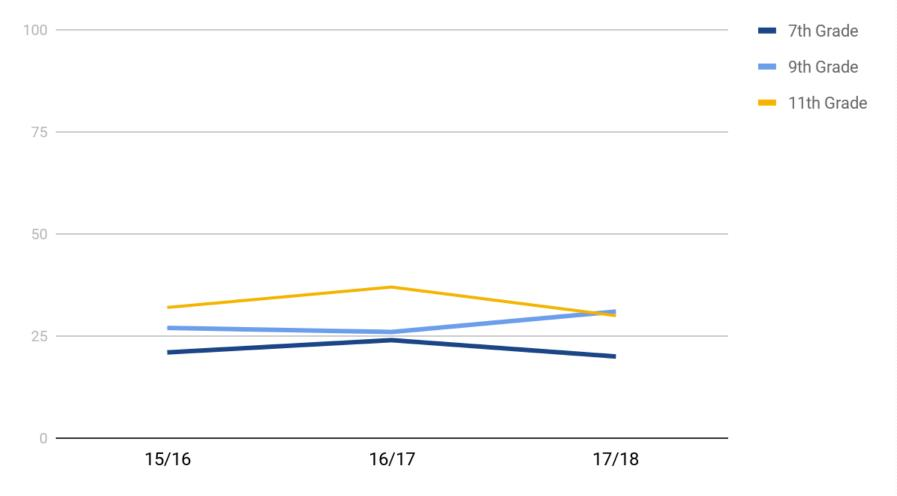
	7 th grade	9 th grade	11 th grade
O to 1 time	89% / 90%	86% / 82%	92% / 88%
2 or more times	11% / 10%	13% / 19%	7% / 13%

Cyber-bullying questions were omitted from the 2016-17 CHKS

Chronic Sad or Hopeless Feelings

During the past twelve months did you ever feel so sad or hopeless almost every day for two weeks or more that you stopped doing some usual activities?

Chronic sadness within the past 12 months

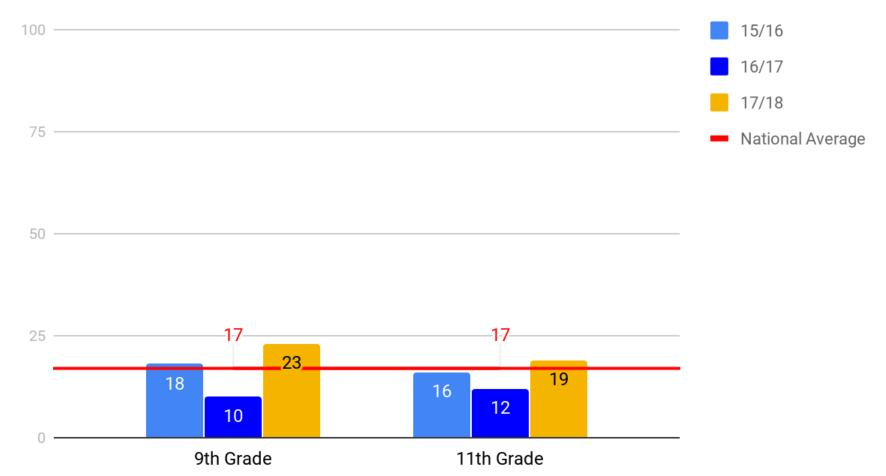


Seriously Considered Attempting Suicide

During the past twelve months, did you ever seriously consider attempting suicide?

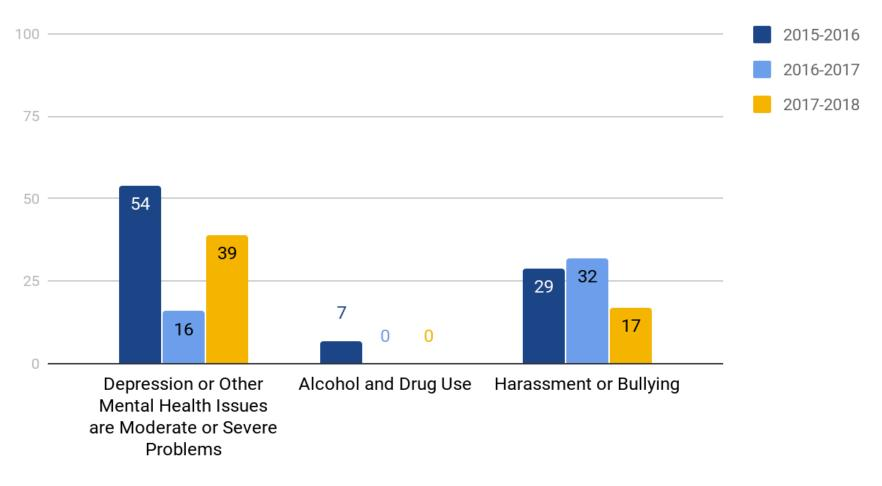
Nationwide survey of youth in grades 9–12 in public and private schools in the United States (U.S.) found that 17% of students reported seriously considering suicide. 22.4% female/11.6% males (per CDC website 2015).

Seriously Considered Attempting Suicide



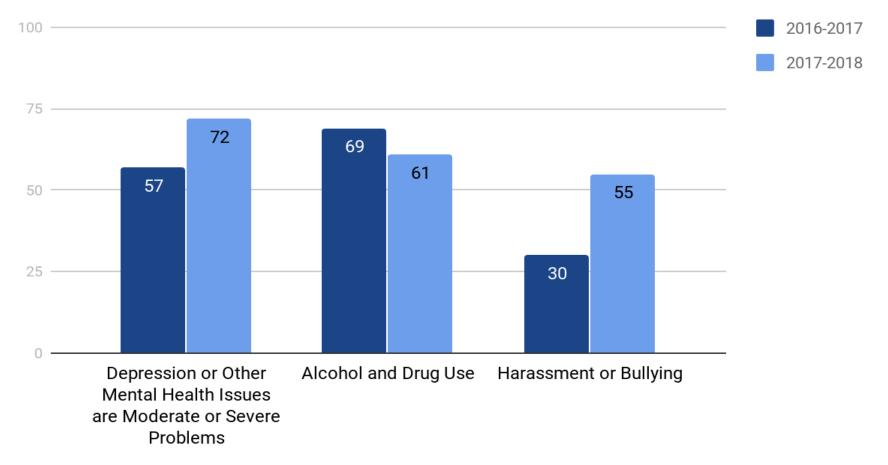
Staff Perception

Middle School



Staff Perception

High School



Number of Respondents: 39/22

PGHS Activities and Events Supporting Student Engagement and Connectedness

- 25 Clubs/Interventions on campus
- "Dot Kids"
- Health Class
- School-wide Assemblies & In-Class Activities
- Counseling Services

PGMS Activities and Events Supporting Student Engagement and Connectedness

- Battle of the Books
- Kindness Kard Raffle and Give Away
- Lunch Clubs
- Drama
- Spirit Days
- Homeroom Competitions
- Athletics
- Robotics, Mathletics, ROV

- Dances 7th and 8th grade
- Movie Night, Swim Party 6th grade
- Music Program
- College Field Trips
- Conduct Club
- Honors Breakfast
- Student of the Month
- Talent Show

PGMS Activities and Events Supporting Student Wellness

- Smart Social Cyber Safety Curriculum Josh Ochs student and parent presentation
- Red Ribbon Week
- Suicide Prevention Presentation
- Monterey County Rape Crisis Center Workshops
- Superkids
- Jeff Kirschner Litterati
- Screenagers Growing up in the Digital Age